


# ICT TEAM MEMBERS



ICT team members in SY2023





# WE'VE STARTED 1 ON 1 DEVICE

INSURANCE

MANAGEMENT OF SCHOOL I-PAD AT HOME

# IN ACCEPTABLE USAGE POLICY

## LOST, DAMAGED, FAULTY OR STOLEN I.C.T.EQUIPMENT

ANY ISSUES WITH EQUIPMENT FAILURE DUE TO HARDWARE FAILURE, INCLUDING THE BATTERY, THAT ARE NOT THE RESULT OF NEGLIGENT USE, ARE COVERED BY OKINAWA AMICUS INTERNATIONAL AND SHOULD BE REPORTED TO OKINAWA AMICUS INTERNATIONAL ICT DEPARTMENT THROUGH THE HOMEROOM TEACHER.

PARENTS/GUARDIANS WILL BE HELD RESPONSIBLE FOR ALL DAMAGE TO OR LOSS OF DEVICES AND EQUIPMENT ISSUED BY OKINAWA AMICUS INTERNATIONAL IN THEIR CHILD'S POSSESSION INCLUDING, BUT NOT LIMITED TO: BROKEN OR SCRATCHED SCREEN, DAMAGE TO THE EXTERIOR SHELL, DAMAGED BUTTONS AND PORTS, INOPERABILITY, ETC. REPAIR COST WILL BE ASSESSED ON A CASE-BY-CASE BASIS. SHOULD THE COST TO REPAIR EXCEED THE COST OF PURCHASING A NEW DEVICE, THE PARENT/GUARDIAN WILL PAY FOR THE FULL REPLACEMENT VALUE OF THE DEVICE. DEPENDING ON YOUR INSURANCE POLICY, DAMAGE MAY BE COVERED BY YOUR PROPERTY INSURANCE. FOR DETAILS, PLEASE CONTACT YOUR INSURANCE COMPANY.

PLEASE ALSO NOTE THAT IF DAMAGE TO THE AMICUS ISSUED EQUIPMENT CHECKED OUT UNDER THE CARE OF STUDENTS IS INTENTIONAL OR THE STUDENT SHOWS NEGLIGENCE FURTHER DISCIPLINARY ACTION MAY BE TAKEN BY THE SCHOOL.I DELETED/ADDED ENGLISH HERE TO AVOID REPEATING THE PREVIOUS PARAGRAPH, BUT TO RETAIN THE ADDED INFORMATION (IE THE PART ABOUT DISCIPLINARY ACTION IF THE DAMAGE IS NEGLIGENT OR DELIBERATE)

#### INSURANCE



Mysuranceは損保ジャパンの100%子会社です





#### MANAGEMENT OF SCHOOL I-PAD AT HOME





Jamf Parent



By installing the Jamf
Parent app on the
guardian's device and
registering the school
iPad, you can manage how
it is used by your child
outside of school hours.



Before you install the Jamf Parent app on your device...

Please connect both the school iPad and the device on which Jamf Parent is installed to the intenet.



The duration you CANNOT manage the devices

School days 8:00~15:30





For the iOS devices



For the Android devices



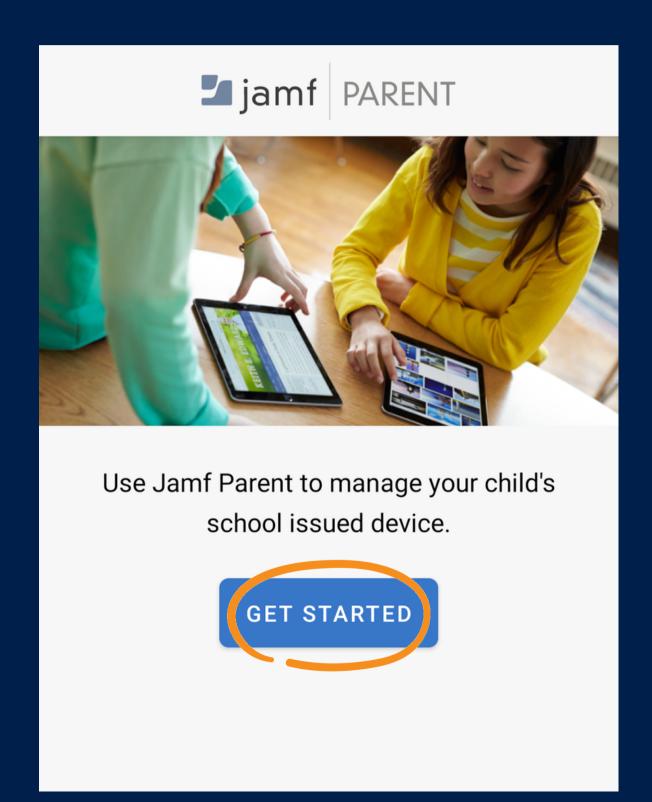


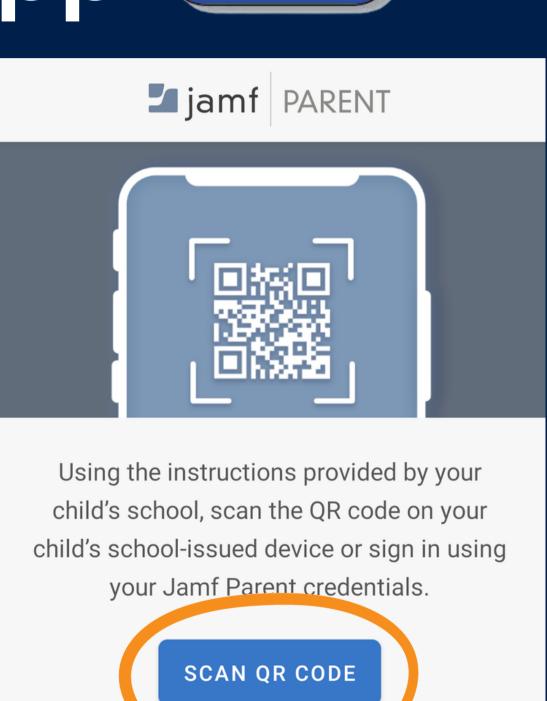




For the Android devices








Or SIGN IN

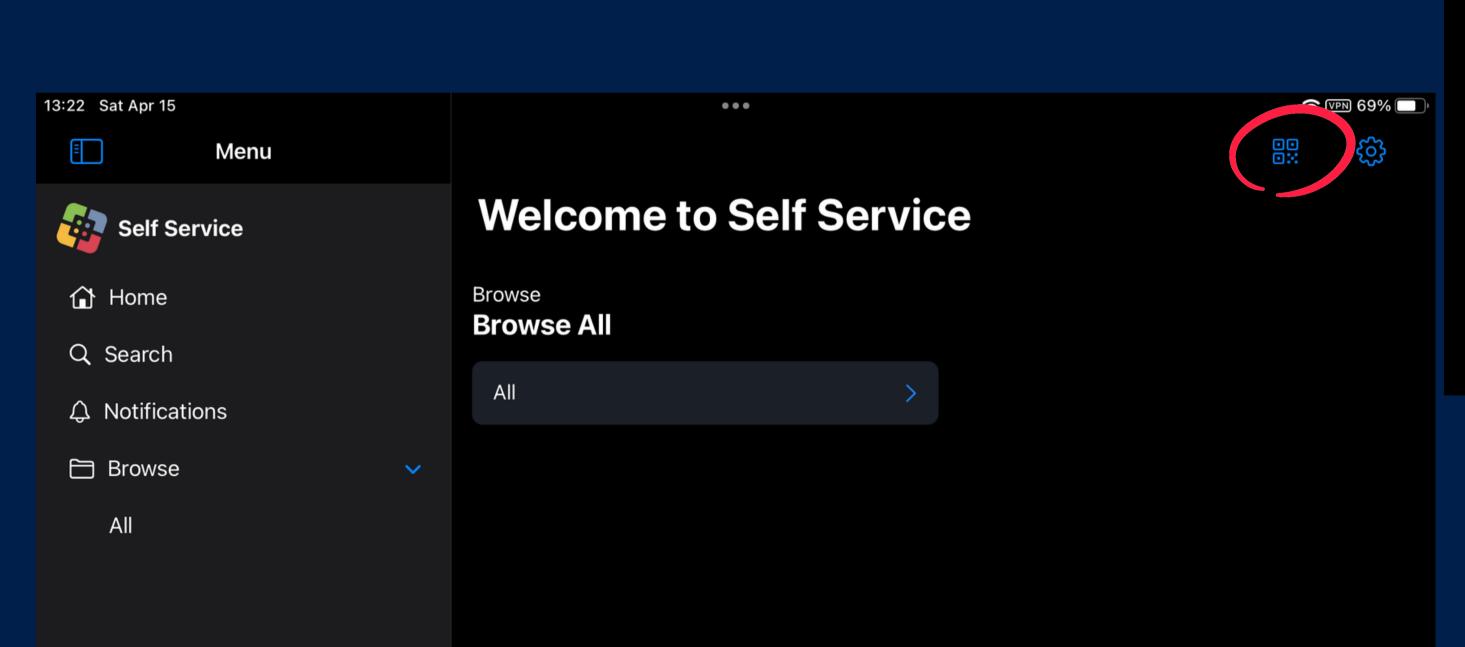



Open the Self Service app on the school i-Pad



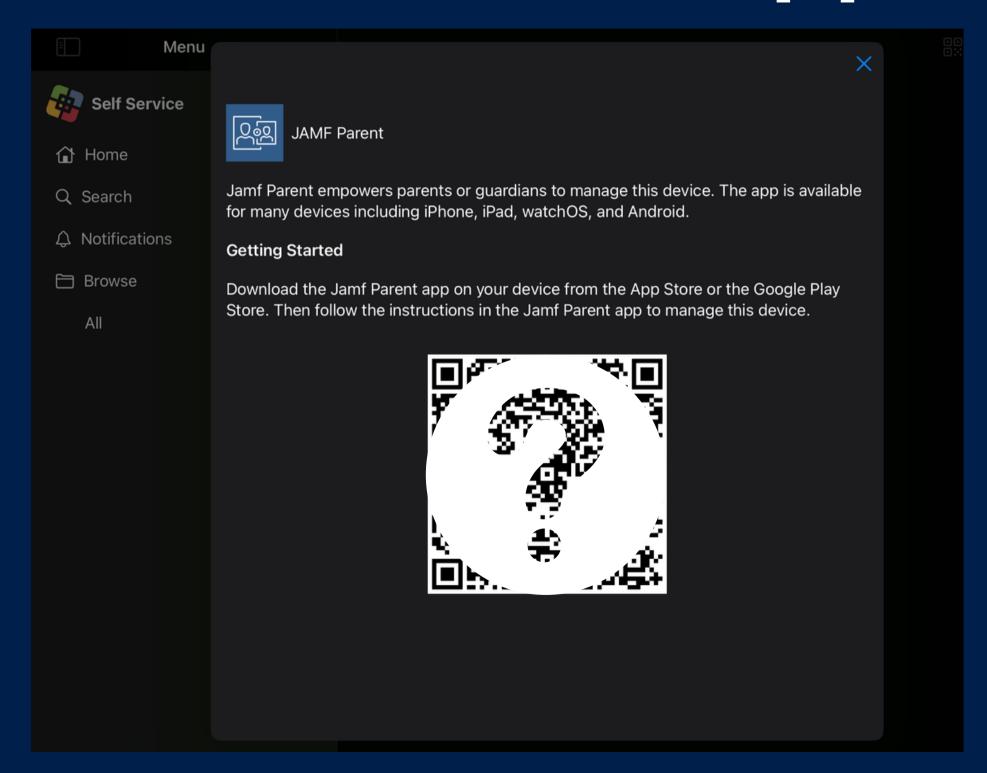














#### Add Child

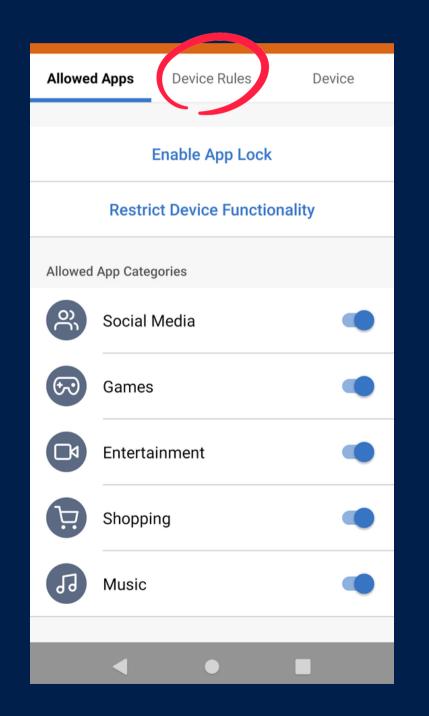
Are you sure you want to manage this child's device?

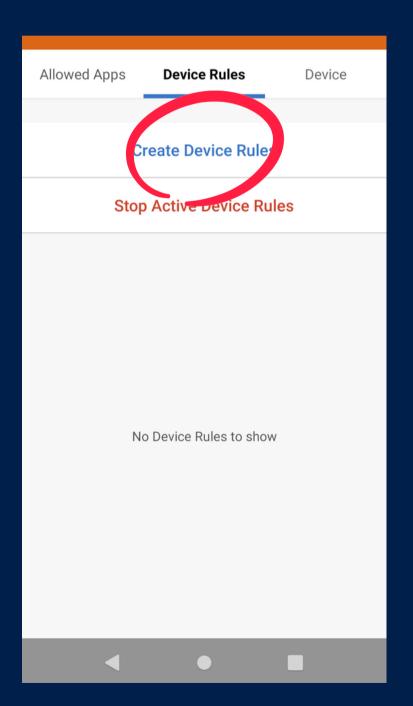


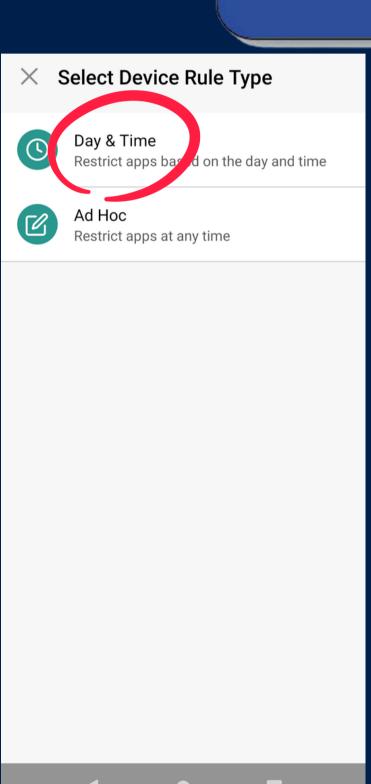




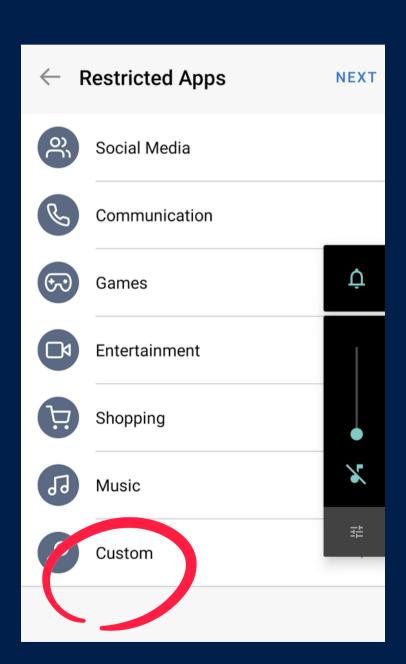




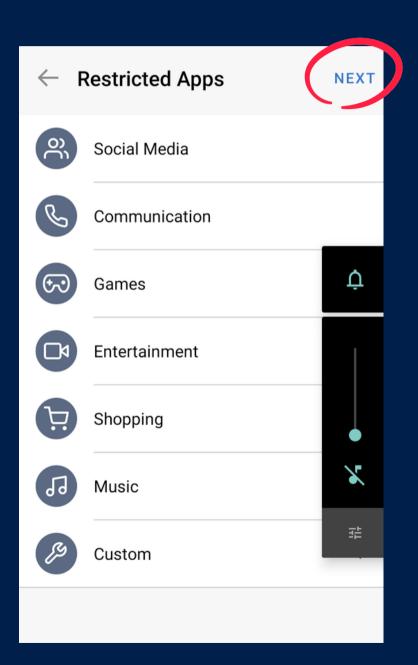




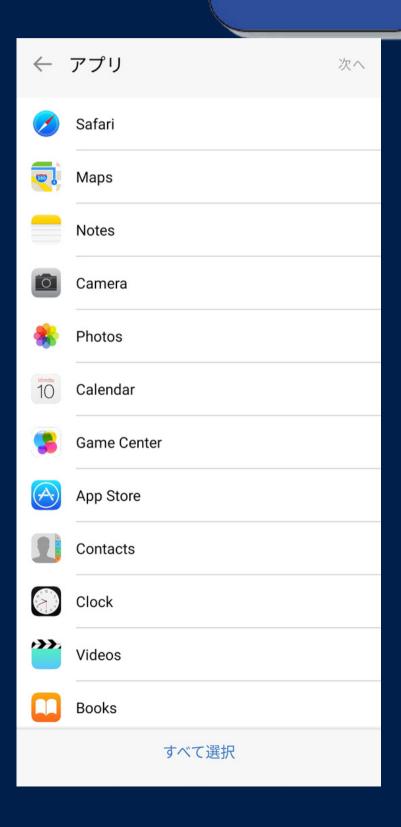




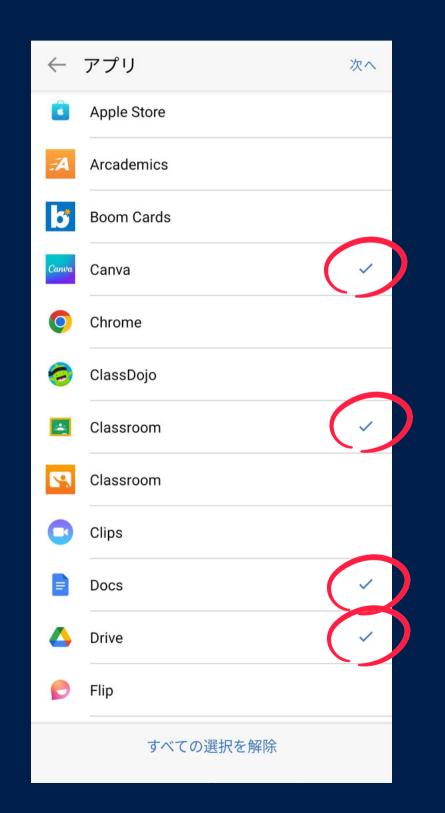


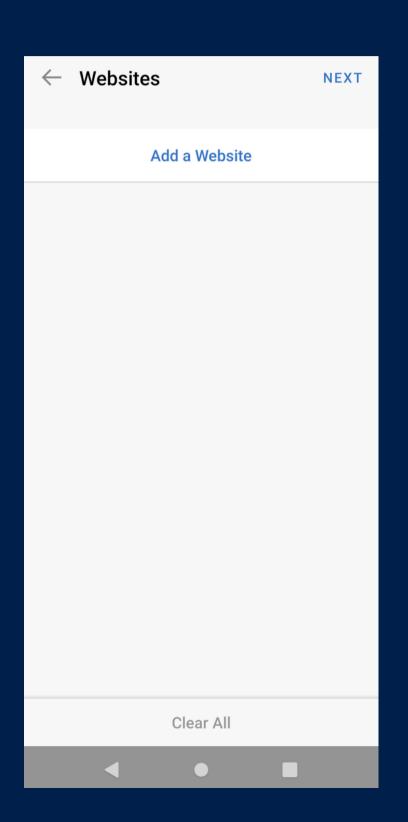


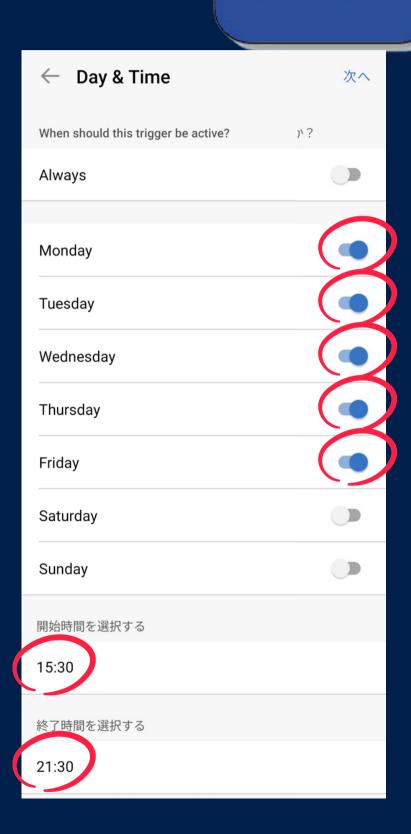














Allowed Apps	Device Rules	Device		
Create Device Rules				
Stop Active Device Rules				
ß test				

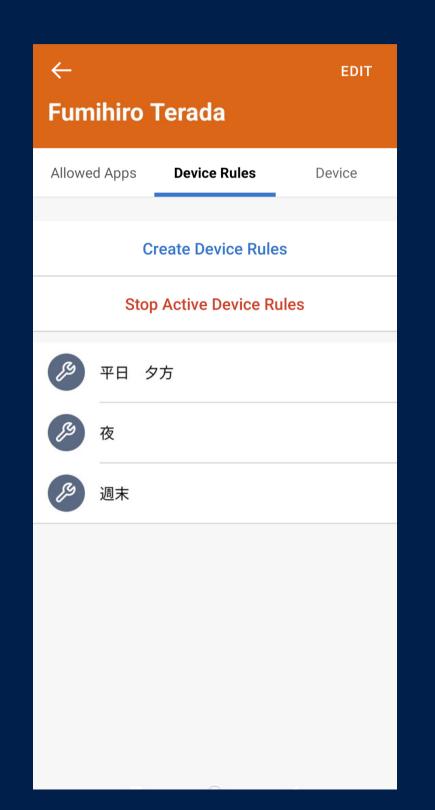


← Day & Time	NEXT
When should this trigger be active?	
Always	
Monday	
Tuesday	
Wednesday	
Thursday	
Friday	
Saturday	
Sunday	
Select a begin time	
7:00 AM	
Select an end time	

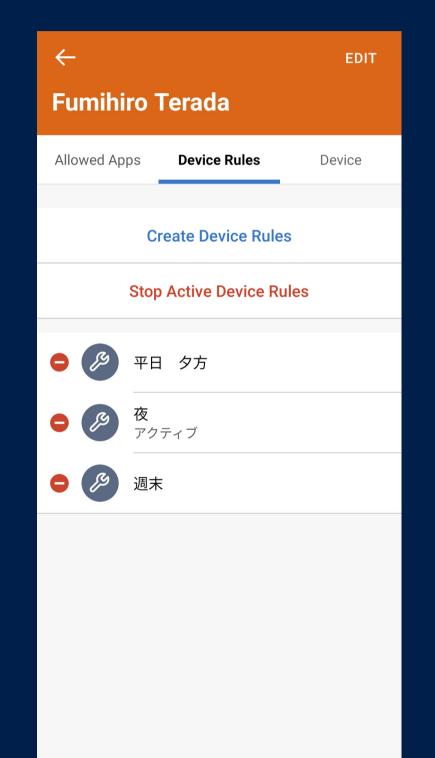


Allowe	d Apps	Device Rules	Device		
Create Device Rules					
Stop Active Device Rules					
ß	平日	夕方			
B	夜				
ß	週末				













The duration you CANNOT manage the devices

School days 8:00~15:30



Please check the website of Jamf to get the more details and other information.



## ICT Support Form



### ICT Support Form / ICT に関するお問い合わせ

Please fill in the following forms, in case you have any questions or concerns about our students' devices or the applications(Google Workspace, Loilonote, Raz-kids, etc.) that our students use.

子どもたちが持ち帰っている学校端末に関するお問い合わせ、子どもたちが使用しているアプリケーション(Google WorkspaceやLoilonote、Raz-kidsなど)に関するお問い合わせがありましたら、以下の項目をご記入ください。



# THANK YOU!!

LET'S HAVE OUR STUDENTS LEARN MORE WITH ICT TOOLS!!